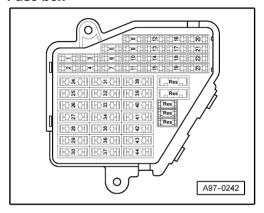
WI-XML Page 1 of 5

Audi A4 Current Flow Diagram No. 33 / 1
Edition 05.2003

Heated front seats - with and without heated steering wheel

From model year 2001

Fuse box



♦ Dash panel, driver's side

Fuse colours

- 30 A green
- 25 A white
- 20 A yellow
- 15 A blue
- 10 A red
- 7.5 A brown
- 5 A beige

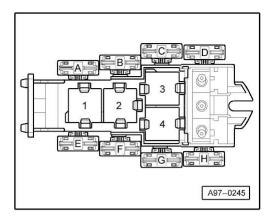


Note:

From fuse number 23 upwards the fuses in the fuse box are designated as 223 etc. in the Current Flow Diagram.

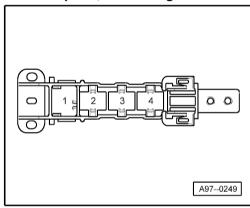
4-point relay carrier with screw connection

WI-XML Page 2 of 5



♦ Dash panel, driver's side

Connector point, seat wiring

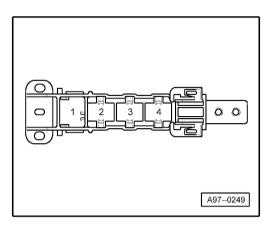


• Under front passenger's seat

3 - 6-pin connector, green (T6e)

Connector point, seat wiring

WI-XML Page 3 of 5



- Under driver's seat
 - 3 6-pin connector, green (T6d)

WI-XML Page 4 of 5

No. 33/2 Audi A4 **Current Flow Diagram** Heated driver's seat, fuse - Control and display unit for air E87 conditioner/Climatronic F138 - Airbag coil connector, return spring with slip ring G59 Driver's seat temperature sensor J527 Steering column electronics control unit S244 Fuse in fuse box 501 6,0 ro E 87 T2q - 2-pin connector, on driver's seat for heated (K) C/11 C/12 0,35 0,35 or/gn backrest A52 - 6-pin connector, green, connector point, seat ¥ C/5 T6d ∦ F/1 wiring, driver's seat 4,0 ro 1.0 0.5 A146) (A147) - 8-pin connector, on driver's seat for heated seat T8f T16a/9 T16a/12 T16a - 16-pin connector, black, on steering column S 244 30A electronics control unit (K) HT6d/4HT6d/1 J 527 ¥44a 2,5 ro/ws Z6 - Heated driver's seat cushion 1,0 ***** gn/ws **Z**7 - Heated driver's seat backrest T2g/1 T8f/5 T8f/4 ⊞T8f/1) ((E) F₁₃₈ Z31 - Driver's seat cushion lateral support heater Z36 - Heated steering wheel - Earth connection -1-, in dash panel wiring 81 ** Z36 Z31 G59 **∠**Z₆ Ż harness **Z**7 ws = white - Earth connection -1-, in seat heating wiring 96 sw = black harness ro = red- Earth connection (sender earth), in Climatronic = red ∰T2g/2 ¹ T8f/3 ¹ T8f/2 244 wiring harness = brown 0,5 sw/ws qn = qreen- Screw connection -2- (30), on relay plate 96) = blue 501 T6d/2 = grey - Positive (+) connection -2- (30), in dash panel A52 = purple wiring harness = purple br/sw - Connection (convenience CAN bus, high), in 244 ge = yellow A146 or = orange dash panel wiring harness ∰T6d/3 rs = pink - Connection (convenience CAN bus, low), in A147 1,0 br dash panel wiring harness 81 - Both possible Only applies to models with heated steering 97--57376 wheel

WI-XML Page 5 of 5

